





ODE TO NATURAL BLUESTONE

shown on front: **BLR41/M12MIX** Black White Mix Mosaic & **SBD30G 3x12** Natural Down

BlueRun is an ode to the natural bluestone found in the historied fields of Southern Belgium, once covered by the sea. Complex in texture and tone, the faint impressions of ancient shells and fossilized elements provide an ebb and flow of intensity and softness. This subtle yet stunning visual gives a sense of depth and elegance to any space.

Rectified field tile formats include 12x24 and 24x24 available in Antique White, Historic Greige, Atlas Gray, and Fossil Black. Enhancing the charisma of this collection are decorative tiles in each colorway showcasing eight fun geometric patterns. Printed in monochromatic color saturation, the decos are offered in a 24x24 format.

A 12x12 mix mosaic contains diagonal blocks of a solid feature color (Historic Greige, Atlas Gray, or Fossil Black) with inverted

blocks that include a geometric pairing of the feature color accented with Antique White. An offset basketweave mosaic and 3x24 bullnose in all available colors beautifully complete the indoor tile options. For outdoor spaces, a 2cm 24x36 format and 12x24 step treads are offered in all colors.

BlueRun color body porcelain tile is appropriate for most residential and commercial interior, dry and wet applications including walls, countertops, backsplashes, and floors. The 2cm porcelain paver is appropriate for most outdoor floor applications. Made in the USA at our Green Squared® certified Advanced Manufacturing Center in Lawrenceburg, KY, it includes pre-consumer recycled content and is GREENGUARD® and Porcelain Tile certified. Incorporated into the tile surface is Microban® antimicrobial technology that works continuously to inhibit bacteria growth, improve visible cleanliness, and reduce odors.

shown below: BLR20U 24x36 (2cm) Historic Greige





COLORS



BLR10 BLR10U (2cm) Antique White



BLR20U (2cm) Historic Greige



BLR30 BLR30U (2cm) Atlas Gray



BLR40 BLR40U (2cm) Fossil Black

FIELD TILE FORMATS



24x24 & 24x24 (deco)



24x36 (2cm)



DECOS

















BLR40D 24x24

Fossil Black

(available in all colors; random assortment of 8 decos, packed 4 pieces per carton)

MOSAICS



BLR21/M12MIXGreige White Mix



BLR31/M12MIX
Gray White Mix



BLR41/M12MIXBlack White Mix

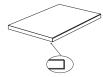


BLR40/M1.5x3OBW Fossil Black Offset Basketweave (available in all colors)

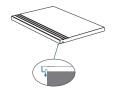
TRIMS



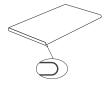




2cm Step Tread **USTEPA 12x24**(available in all colors)



2cm Step Tread w/ Grooves & Drip Flap USTEPD 12x24 (available in all colors)



2cm Step Tread w/ Bullnose **USTEPB 12x24** (available in all colors)

ANTIQUE WHITE



BLR10 BLR10U (2cm) Antique White

FIELD TILE FORMATS



DECOS



BLR10D 24x24Antique White
(random assortment of 8 decos, packed 4 pieces per carton)



BLR10/M1.5x3OBW Antique White Offset Basketweave



BLR21/M12MIXGreige White Mix



BLR31/M12MIXGray White Mix



BLR41/M12MIXBlack White Mix

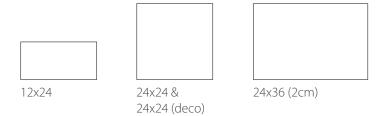


HISTORIC GREIGE



BLR20 BLR20U (2cm) Historic Greige

FIELD TILE FORMATS



DECOS



BLR20D 24x24Historic Greige
(random assortment of 8 decos, packed 4 pieces per carton)



BLR20/M1.5x3OBW Historic Greige Offset Basketweave



BLR21/M12MIXGreige White Mix



ATLAS GRAY



BLR30 BLR30U (2cm) Atlas Gray

FIELD TILE FORMATS



DECOS



BLR30D 24x24Atlas Gray
(random assortment of 8 decos, packed 4 pieces per carton)




BLR30/M1.5x3OBW Atlas Gray Offset Basketweave



BLR31/M12MIXGray White Mix



FOSSIL BLACK



BLR40 BLR40U (2cm) Fossil Black

FIELD TILE FORMATS



DECOS



BLR40D 24x24Fossil Black
(random assortment of 8 decos, packed 4 pieces per carton)



BLR40/M1.5x3OBWFossil Black
Offset Basketweave



BLR41/M12MIXBlack White Mix



Porcelain Technical Data Properties (Floor)	Results ¹
ANSI® A326.3 ²	Interior, Wet Plus (IW+) 2cm Exterior, Wet (EW)
Surface Hardness	7 Mohs
Break Strength	≥ 450 lbf. avg. 2cm ≥ 2800 lbf. avg.
Water Absorption	≤ 0.5%³
Intended Use ⁴	Residential & Light Commercial

¹ Values are offered in good faith as being accurate and typical of normal production. Due to the natural variation of raw materials and manufacturing processes, the values of the purchased product for any particular installation may vary.

⁴ 2cm is rated Heavy Commercial. Please visit www.floridatile.com/intended-use for further details.

Field Tile Nominal Size (in) ¹	Metric (cm)	Pcs./Sq Ft ²	Thickness ³	Edge
12x24	30x60	.5	9mm	Rectified
24x24	60x60	.25	9mm	Rectified
24x24 (deco)	60x60	.25	9mm	Rectified
24x36 (2cm)	60x90	.17	20mm	Rectified

Mosaic	Sku	Nominal Sheet Size (in) ¹	Metric (cm)	Thickness ³
M12 Mix	M12MIX	12x12	30x30	9mm
Offset Basketweave	M1.5x3OBW	12x13	30x33	9mm

Trim	Shape	Sku	Nominal Size (in) ¹	Metric (cm)
Bullnose		P43N9	3x24	7.5x60
Step Tread (2cm) ⁴	See website	USTEPA	12x24	30x60
Step Tread w/ Bullnose (2cm) ⁴	See website	USTEPB	12x24	30x60
Step Tread w/ Drip Flap (2cm) ⁴	See website	USTEPD	12x24	30x60

¹These values may vary from lot to lot.

Typical Uses

BlueRun color body porcelain tile is appropriate for most residential and commercial wall, countertop, backsplash, and floor applications. BlueRun 2cm porcelain pavers are appropriate for most residential and commercial outdoor floor applications.

Notice: Not all flooring products are suitable for wet areas, specialized applications, or commercial use. Please refer to the American National Standard Specifications for Ceramic Tile (ANSI® A137.1) for ceramic, stone, and glass installation for specific usage and installation information.

This Florida Tile product will contribute to USGBC LEED® points and the ANSI® approved NAHB® Green Building Points.

Notes

Color, texture, and finish variations may occur due to the nature of the product.

Color reproductions in this printed piece may vary from actual tile colors

Final selection should be made from actual tile samples.

Country of origin and other product features and characteristics are subject to change due to manufacturing efficiencies and other factors. See retailer or product packaging to verify country of origin and other product characteristics.

Color Variation



V3 Moderate Variation























² For more information, visit floridatile.com/productuseclassifications.

³ Average production value.

²These values are based on actual sizes including the grout joint.

³ May not apply to textured surfaces or tiles with uneven back patterns such as mesh mounted mosaics.

⁴ Special order only.